

#### **Racine Railroad Products**

1955 Norwood Court Mount Pleasant WI, 53403 (262) 637-9681 www.racinerailroad.com

# Service Bulletin Maintenance of Way Equipment

Date: 2.26.2021			F	RRP Service Bulletin No: RRP SB369			
Title: Add sound	d dampening	panels	to CN ma	chines.			
Rating:							
	<b>ALERT</b> (Potential Problem)				INFORMATION (Action Is Optional)		
	<b>DIRECTIVE</b> (Action Is Required)			X PRODUCT IMPROVEMENT (Enhance Product)			
Product Series:	Advanced T	ie Plate	Inserter [	ATPI]			
Serial No:							
	ATPI-009	935574	CN	438-61			
	ATPI-010	935574	CN	438-62			
	ATPI-019	935588	CN-W	CN43865			
	ATPI-020	935588	CN-W	CN43866			
	ATPI-021	945588	CN-S	CN43863			
	ATPI-022	945588	CN-S	CN43864			
	ATPI-030	935588	CN-W	CN43867			
	ATPI-031	935588	CN-W	CN43868			

Summary: Install the Cab Dampener Kit #793108 to reduce noise inside the cab

Action: See Instructions on the next pages for installing sound dampening panels.

**Completion / Resolution:** Continue with normal machine operation after installation.

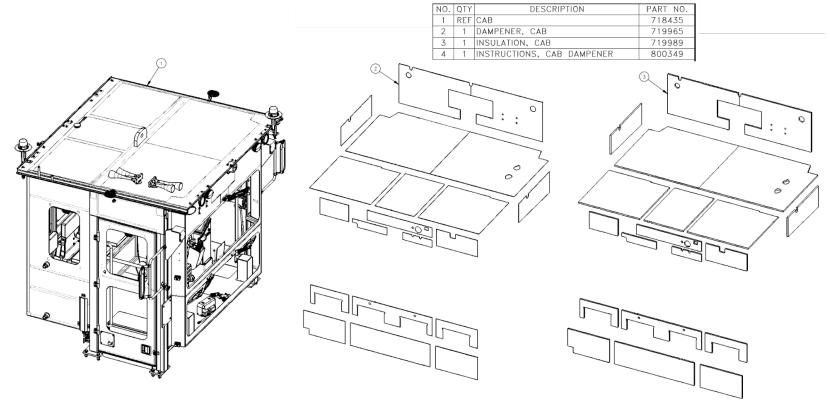
www.racinerailroad.com



## **Instructions**

- 1. Before attaching the new dampener panels, remove the current insulation panels (remove only those that need to be removed as shown).
  - Do not remove panels marked with a \* as shown on page 4.
- 2. Add new sound dampening panels.
- 3. Add new insulation (supplied).

Note: Some components may need to be temporarily removed for adding sound dampening panels.

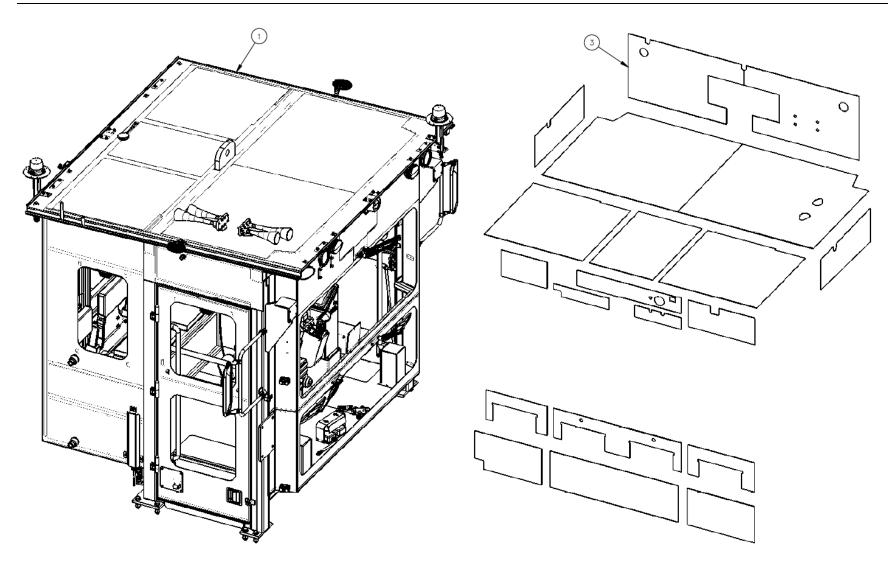


Page 2 of 4 RRP SB365r01



### **Racine Railroad Products**

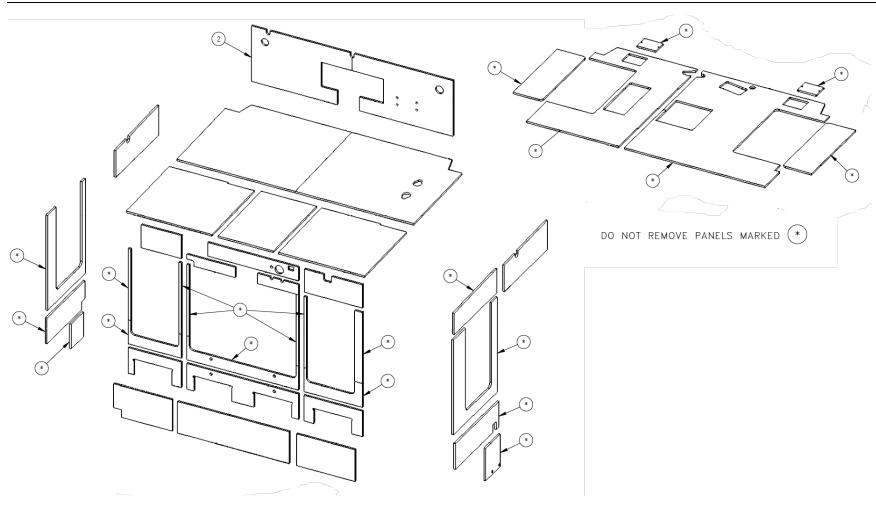
1955 Norwood Court Mount Pleasant WI, 53403 (262) 637-9681 www.racinerailroad.com



Page 3 of 4 RRP SB365r01

### **Racine Railroad Products**

1955 Norwood Court Mount Pleasant WI, 53403 (262) 637-9681 www.racinerailroad.com



Page 4 of 4 RRP SB365r01